CPS-24



CAPACITIVE PROXIMITY SWITCH

For the detection of leakage or spillage of liquids in detention sumps, or on the floor









- · Detect liquids in glass or plastic pipes, indicate liquids in inter-coat space of double coated tanks
- · Adjustable sensitivity
- NPN, PNP or NAMUR output
- Material of housing and nut from stainless steel
- Version for usage in explosive areas
- LED state indication

TECHNICAL SPECIFICATIONS		
Supply voltage	Supply voltage	
Current Supply (state OFF/ON)	Current Supply (state OFF/ON)	
Switching current (NPN, PNP output)		200 mA *
Electric streangth		500 V AC
Coupling capacity		2,2 nF
Max. switching frequency		5 Hz
Sensitivity - sensing distance		0 10 mm (adjustable)
Hysteresis		5 15 %
Ambient temperature range		-20 +70°C
Protection class		IP67
Cable (version with cable)	CPS – 24N CPS –24Xi	PVC 3 x 0,5 mm ² PVC 2 x 0,75 mm ²
Weight (incl. 2 m cable)		Approx. 0,3 kg

*	Only	for	variant	"N"
---	------	-----	---------	-----

ELECTRICAL PARAMETERS – variant Xi		
Supply voltage	8 9 V DC (max. 12 V DC)	
Current supply (state OFF / ON) - NAMUR	≤1 mA / ≥ 2,2 mA	
Max. internal values	U _i = 12 V DC; I _i = 15 mA; P _i = 45 mW; C _i = 15 nF; L _i = 10 μH	

WORKING AREAS (EN 60079-0, EN 60079-10-1(2))		
CPS-24N	Basic performance for non-explosive atmosphere	
CPS-24Xi	Intrinsically safe explosion-proof performance for use in hazardous areas (explosive gas atmospheres or explosive atmospheres with dust), la In Ic Ex ia IIC T6 Ga with intrinsically safe supply units, whole sensor zone 0.	

·			
USED MATERIALS			
Part of sensor	Material		
Housing	St. steel W.Nr. 1.4301		
Sensing surface	PTFE (UL 94 V-0)		
Ending	St. steel W.Nr. 1.4301		
Cable outlet (variant "A")	Plastic POM		
Cable outlet (variant "B")	St. steel W.Nr. 1.4301		
TYPE OF OUTPUT			
Output	Variants		
NPN ("NC", "NO")	N		
PNP ("PC", "PO")	N		
NAMUR ("RC", "RO")	Xi		

BASIC FEATURES AND USE

Capacitive proximity switch CPS-24 is intended for detection of proximity or motion of solid objects. It is suitable for indication of the liquid level through non-conductive walls of vessels or on non-conductive gauge-pipes. It is excellent for liquid leakage detection in collection pits or directly on floors. The sensor state is indicated by LED. The sensitivity is adjustable by a trimmer located under a cover screw on the rear side. The design and housing materials of CPS allow the use in complicated environments (harsh, dusty, explosive, aggressive) as well as in clean environments (medical technology).

VARIANTY

název elektrode type

for detecton of proximity or motion of solid objects.
Suitable for indication of the liquid level through non-conductive
walls of vessels or on non-conductive walls of vessels or on
non-conductive gauge-pipes. It is excellent for liquid leakage
detection in conduction pits or directly on floors

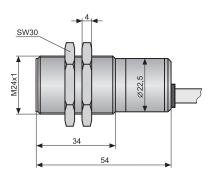
DIMENSIONS

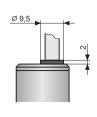
CPS-24

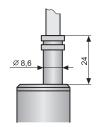
Variant "A" with short cable outlet

Variant "B" with long cable outlet

Variant "C" with connector



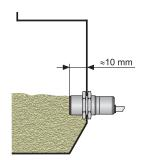






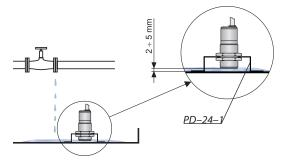
INSTALLATION INSTRUCTIONS

Sensing of **bulky-solid materials** in metal containers or tanks. The position of the sensor is set so that it is approximately 10 mm from the inner wall of a storage tank.



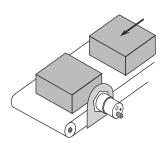
Sensing bulk-solid materials in storage tanks

Sensor is used for sensing leakages in an **interception tank**. Leakage indication in detention pits and boxes with "Plate holder PD-24-1".



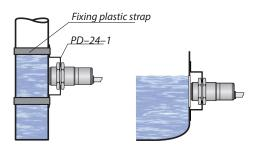
Use of CPS for sensing leakages in an interception tank

Sensing of moving **objects on conveyor**. The distance of the sensor from moving objects is set according to their size, shape and material composition (approx. 1 to 8 mm).



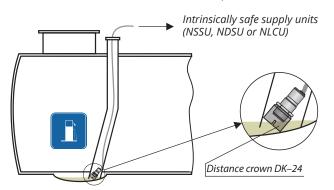
Sensing objects on a conveyor

Sensor application for **level gauges** and **eye sights**. The maximum wall thickness in both cases is up to 10 mm. A glass or plastic level gauge (tube) must have an outer diameter of at least 20 mm. The face of the sensor must be touching the wall.



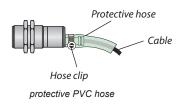
CPS sensor application for level gauges and eye sights

Detection of liquid presence in the **inter-wall space** of double-walled storage tanks. The sensor is suspended down into the inter-wall space on its own cable. For this application, we recommend variant "B" with an extended cable terminal with the installation variant of a PVC hose for cable protection.



 ${\it Use of CPS for indicating presence of liquid in the inter-wall space}$

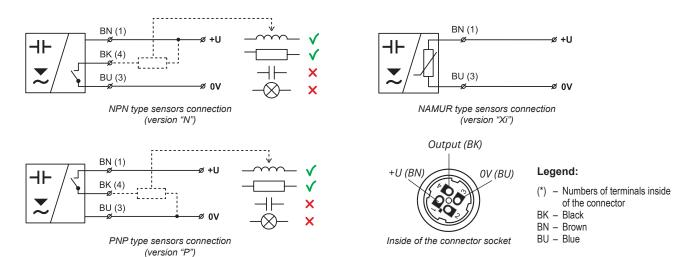
In the case of vertical mounting in outer areas or in the case of high mechanical exertion we recommend to install in Variant "B" **protective hose** on the cable (see figure).



ELECTRICAL CONNECTION

Sensor with NPN or PNP output is allowed to lead only by resistive or inductive lead. Positive supply voltage (+U) is connected to the brown conductor BN (1), negative (0 V) to the blue conductor BU (3) and the leads (only NPN or PNP type of output) to the black conductor BK (4). The capacity loads and low resistance loads (bulb) is evaluated by the sensor as short circuit.

The line from CPS-24N to the connecting device is from a suitable three wire (min. 3x0.5 mm²) cable, in the case of variant CPS-24Xi using a two wire (min. 2x0.5 mm²) cable. In the event that a disassemblable socket ELWIKA or ELKA 4012 K PG7 are used, the max. outer diameter of the cable is 6 mm. Connector socket is not part of the sensor.





Electrical connection can only be made when de-energized!

The source of the power voltage must comprise of a stabilised safe low power source with galvanic separation. In the event that a switch-mode power supply is used, it is essential that its construction effectively suppresses common mode interference on the secondary side. In the event that the switch-mode power supply is equipped with a PE safety terminal, it must be unconditionally grounded! Spark-safe devices (type CPS-24) must be powered from a spark-safe power source meeting the above-mentioned requirements.



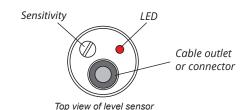
Due to the possible occurrence of an electrostatic charge on the non-conductive parts of the sensor, it is necessary to ground all sensors intended for use in environments with an explosion hazard (type CPS-24Xi). This can be performed by grounding el. conductive tanks or el. conductive tank lids.

In the event that the water level meter (sensor) is installed in an outdoor environment at a distance greater than 20 m from the outdoor switchboard, or from an enclosed building, it is necessary to supplement the electrical cable leading to the water level meter (sensor) with suitable overvoltage protection.

In the event of strong ambient electromagnetic interference, paralleling of conductors with power distribution, or for distribution to distances over 30 m, we recommend using a shielded cable and grounding the shielding on the side of the power source.

SETTINGS

The sensitivity is set by trimmer located under cover screw on the rear side. Clockwise turning makes the sensitivity lower, reverse direction turning makes the sensitivity higher. The base sensitivity of the sensor is factory set (sensing distance on the metal surface) 8 mm. The actual sensitivity (sensing distance) depends on the dielectric properties or where appropriate the conductivity of the sensed material.



RANGE OF APPLICATION

Detection of approach or assessment of the movement of solid objects, level indication in electrically non-conductive storage tanks (plastic, glass) and level gauges. Limit sensing of non-abrasive bulk-solid materials (cereals, grains, granulates, sand, etc.) in metal storage tanks. Detection of the presence of liquids in the inter-wall area of double-walled storage tanks, liquid leakage detection in interception traps, concrete sumps or directly on the floor.



We do not recommend using for the measurement of el. conductive liquids that leave a continuous film on the inner wall of an el. non-conductive storage tank or level gauge and liquids that exude el. conductive particles that deposit themselves on the wall of a storage tank or level gauge (e.g. heavily mineralised water, chemically treated waste water). Likewise, the sensor is also not intended for measuring levels on level gauges and walls of storage tanks with antistatic treatment (partially electrically conductive).

FUNCTION AND STATUS INDICATION


	Level state	Type of output	Output state	LED indication
g _L		CPS-24N NO CPS-24N PO	CLOSED	<u> </u>
evel sensi		CPS-24Xi RO	HIGHER CURRENT	(Shine)
Minimum level sensing		CPS-24N NO CPS-24N PO	OPEN	
2		CPS-24Xi RO	LOWER CURRENT	(Dark)
ng		CPS-24N NC CPS-24N PC	CLOSED	*
evel sensi		CPS-24Xi RC	HIGHER CURRENT	(Shine)
Maximum level sensing		CPS-24N NC CPS-24N PC	OPEN	
Σ		CPS-24Xi - RC	LOWER CURRENT	(Dark)

For **minimum level** sensing we recommend sensor with normally open output (NO, PO, RO). It is for failure safety reasons – eventual failure of sensor behaves similarly as an exceeding of the limit state.

Analogically for **maximum level** sensing we recommend normally closed outputs (NC, PC, RC).

For leakage indication we recommend the NC, PC, RC version too. It is **maximum level** sensing as well, despite the sensor is at the lowest place in the room.

ORDER CODE AND CORRECT SPECIFICATION EXAMPLE



ACCESSORIES		
2 m cable	included in the price	
2x stainless steel fixing nuts	included in the price	
1x screwdriver (each for 5pcs.)	included in the price	
extra cable of 2 m (connection type "A" a "B")	at extra cost	
connector plug (ELWIKA or ELKA)	at extra cost	
plate holder PD-24-1	at extra cost	
distance crown DK–24	at extra cost	

SAFETY, PROTECTIONS, COMPATIBILITY AND EXPLOSION PROOF

The level sensor is equipped with protection against electric shock on the electrode, reverse polarity, output current overload, short circuit and against current overload on output.

Protection against dangerous contact is provided by low safety voltage according to EN 33 2000-4-41. Electromagnetic compatibility is provided by conformity with standards EN 55 022/B, EN 61326-1/Z1, EN 61000-4-2, EN 61000-4-3, EN 61000-4-4, EN 61000-4-6.

Explosion proof CPS-24Xi is provided by conformity with standards EN IEC 60079-0:2018, EN 60079-11:2012.

Explosion proof CPS-24Xi is verified FTZÚ Ostrava – Radvanice: FTZÚ 02 ATEX 0233X

A declaration of conformity was issued for this device in the wording of Act No. 90/2016 Coll., as amended. Supplied electrical equipment matches the requirements of valid European directives for safety and electromagnetic compatibility.

Special conditions for safe use of variant CPS-24Xi

The level sensor is designed to be connected with supply unit type NSSU, NDSU and NLCU. If some other approved apparatus is used, its output parameters comply with above mentioned parameters, then it is necessary to include galvanic separation and/or in case of application of apparatus without galvanic separation (Zener safety barriers) it is necessary to provide equipotential equalisation between sensor and point of barrier earthing.

Ambient temperature: $-20^{\circ}\text{C} \le \text{T}_{3} \le +70^{\circ}\text{C}$

Intrinsically safe parameters:

 $U_i = 12 \text{ V}$; $I_i = 15 \text{ mA}$; $P_i = 45 \text{ mW}$; $C_i = 28 \text{ nF}$; $L_i = 10 \mu\text{H}$

The manufacturer reserves the right to change the specifications and appearance of the product without prior notice.

Dinel, s.r.o. U Tescomy 249, 760 01 Zlín tel.: +420 577 002 000 e-mail: sale@dinel.cz

version: 03/2025

